

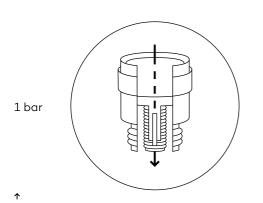


The *Explorer* is a consistent expansion of the KLUDI COCKPIT shower system family. Like its 'big brother', COCKPIT *Discovery*, the latest family member epitomises a combination of outstanding ease of use, processing of premium materials and meticulous manufacturing quality 'Made in Germany'. The compact thermostat fitting leaves a lot of room, making the COCKPIT *Explorer* ideal even for smaller showers and renovation projects. Another bonus: the head shower not only swivels freely, but is also adjustable in height, just like the hand shower – for an even more individual shower experience.

KLUDI COCKPIT *Explorer* prioritises ease of use. The operation is reduced to two prominent controls on the front of the fitting that lets users set the water volume and temperature of the head and hand shower simply by turning them – it is intuitive, convenient and effortless. Both controls are inclined to the rear, keeping them within the user's sight and reach. This makes it – as demonstrated by ergonomic tests – even easier to use. The feel and design also ensures reliable and precise handling. Discover the latest member of the KLUDI COCKPIT family!



Individual shower experience for all of your senses: The large head shower does not just swivel freely, but is also height-adjustable. That allows it to be optimally configured for every ceiling height. An integrated ball joint also lets the angle of the spray head to be individually adjusted.



Reliable performance: A pressure equaliser ensures constant water pressure at all times, providing lasting protection against damage to the head shower – even when the nozzles are blocked.

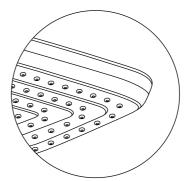
## →

→

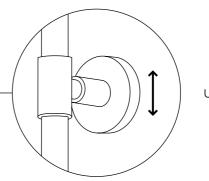
Perfectly designed: The KLUDI engineers have designed the insides of the head shower in a way that stops water from running continuously after you finish your shower.







No dripping



Up to 18 cm

## ↑

Another bonus: The height of the wall mount can be adjusted by up to 18 cm, so that the HVAC technician can easily use existing holes to fit the COCKPIT *Explorer*.

## ÷

Just as you want and need: The height of the hand shower can also be changed to match the respective user preferences.

## The KLUDI COCKPIT *Explorer* combines optimised ergonomics with a new, attractive design.

Completely safe to touch: Thanks to the 'Touch Proof' technology, the complete thermal decoupling of the control unit ensures optimal protection against scalding.



 $\mathbf{1}$ 

KLUDI COCKPIT Explorer 8005005-00

Head shower 6445005-00

Shelf 6410110-00





Kludi GmbH & Co. KG P.O. Box 25 60 · 58685 Menden Am Vogelsang 31–33 · 58706 Menden Germany

T +49 2373 904-193

F +49 2373 904-540

E international-sales@kludi.com

© 2020 Kludi GmbH & Co. KG, Menden (Germany)

All rights reserved. Subject to technical changes. Reproduction, copying and translations shall only be permitted with our express written approval. Printed in Germany.